

# Hong Kong Security Watch Report

2019 Q3

### Foreword

#### Better Security Decision with Situational Awareness

Nowadays, many networked digital devices, such as computers, smartphones, tablets, are being compromised without the user's knowledge. The data on them may be mined and exposed every day, and even be used for various criminal activities.

The Hong Kong Security Watch Report aims to raise public awareness of the problem of compromised systems in Hong Kong, enabling them to make better decision in information security. The data in this quarterly report focuses on the activities of compromised systems in Hong Kong which suffer from, or have participated in various types of cyber attacks, including web defacement, phishing, malware hosting, botnet command and control centres (C&C) or bots. "Computers in Hong Kong" refer to those whose network geolocation is Hong Kong, or the top level domain of their host name is ".hk".

#### Capitalising on the Power of Global Intelligence

This report is the result of collaboration between the Hong Kong Computer Emergency Response Team Coordination Centre (HKCERT) and global security researchers. Many security researchers have the ability to detect attacks against their own or clients' networks. Some will provide the collected information of IP addresses of attack source or web links of malicious activities to other information security organisations with an aim to collectively improve the overall security of the cyberspace. They have good practice in sanitising personal identifiable data before sharing the information.

HKCERT collects and aggregates such data about Hong Kong from multiple information sources for analysis with the Information Feed Analysis System (IFAS), a system developed by HKCERT. The information sources (Appendix 1) are very diverse and reliable, providing a balanced reflection of the security status of Hong Kong.

HKCERT remove duplicated events reported by multiple sources and use the following metrics for measurement to assure the quality of statistics.

Table 1: Types of Attack			
Type of Attack	Metric used		
Defacement, Phishing,	security events on unique URLs within the		
Malware Hosting	reporting period		
Botnet (C&Cs)	security events on unique IP addresses within		
	the reporting period		
Botnet (Bots)	maximum daily count of security events on		
	unique IP addresses within the reporting period		

### Better information better service

HKCERT will continue to enhance this report with more valuable information sources and more in-depth analysis, and explore how to best use the data to enhance our services. *Please send your feedback via email (hkcert@hkcert.org)*.

#### Limitations

Data collected for this report come from multiple sources with different collection periods, presentation formats and their own limitations. The numbers from the report should be used as a reference only, and should neither be compared directly nor be regarded as a full picture of the reality.

### Disclaimer

Data may be subject to update and correction without notice. We shall not have any liability, duty or obligation for or relating to the content and data contained herein, any errors, inaccuracies, omissions or delays in the content and data, or for any actions taken in reliance thereon. In no event shall we be liable for any special, incidental or consequential damages, arising out of the use of the content and data.

### License

The content of this report is provided under Creative Commons Attribution 4.0 International License. You may share and adopt the content for any purpose, provided that you attribute the work to HKCERT.

http://creativecommons.org/licenses/by/4.0

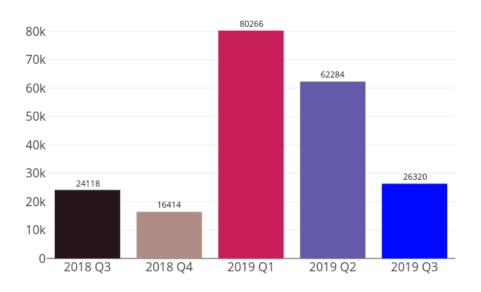
### Contents

Re	eport Highlights	<b>5</b>
Re	eport Details	10
1	Defacement         1.1       Summary	<b>10</b> 10
2	Phishing         2.1       Summary	<b>12</b> 12
3	Malware Hosting         3.1       Summary	<b>14</b> 14
4	Botnet         4.1       Botnets - Command & Control Servers         4.2       Botnets - Bots         4.2.1       Major Botnet Families <sup>1</sup>	<b>16</b> 16 17 17
A	opendix	19
$\mathbf{A}$	Sources of information in IFAS	20
в	Geolocation identification methods in IFAS	20
С	Major Botnet Families	<b>21</b>

 $<sup>^{-1}</sup>$ Major Botnet Families are selected botnet families with a considerable amount of security events reported from the information sources consistently across the reporting period.

### **Report Highlights**

In 2019 Q3, there were 26,320 unique security events related to Hong Kong used for analysis in this report. Data were collected through IFAS<sup>2</sup> with 11 sources of information<sup>3</sup>, and not collected from the incident reports received by HKCERT.



### Trend of Security events

Figure 1: Trend of security events

Table 2: Trend of security events							
Event Type	2018 Q3	$2018  \mathrm{Q4}$	2019 Q1	2019 Q2	2019 Q3		
Defacement	$5,\!439$	590	318	532	1,120		
Phishing	319	365	289	$1,\!306$	849		
Malware Hosting	7,773	$^{8,152}$	72,201	$48,\!892$	$17,\!273$		
Botnet (Bots)	$10,\!587$	$7,\!307$	$7,\!458$	$11,\!554$	7,078		
Botnet $(C2)$	0	0	0	0	4		

After reaching its peak in 2019 Q1, the total number of security events has decreased for two consecutive quarters. This was mainly due to a sharp drop in malware hosting events, which totalled 17,273 in 2019 Q3, down 65% from the previous quarter. Another significant decline was found in botnet events, falling by 39% in this quarter. On the other hand, defacement events have been doubled to 1,120.

#### Server related security events

Server related security events include malware hosting, phishing and defacement. Their trends and distributions are summarised as below:

 $<sup>^{2}</sup>$ IFAS - Information Feed Analysis System is a HKCERT developed system that collects global security intelligence relating to Hong Kong to provide a picture of the security status.

<sup>&</sup>lt;sup>3</sup>Refer to Appendix 1 for the sources of information

### Trend and Distribution of server related security events

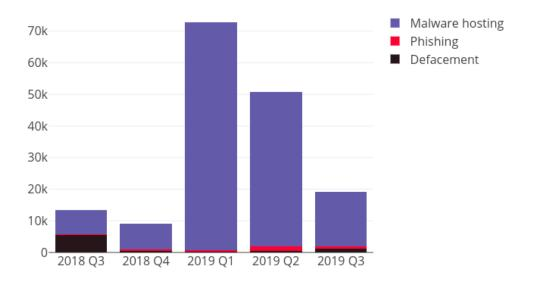


Figure 2: Trend and distribution of server related security events

As shown in Table 2, there was a sharp rise in the number of defacement events from 532 in 2019 Q2 to 1,120 in 2019 Q3. While the number of defacement IP addresses increased by two-fold to 622 (see Figure 5), further probe revealed that 254 defaced websites were defaced in the same day - 23 September 2019, with the IP addresses of the defaced websites all under the same Class C IP address block. Therefore, HKCERT is of the opinion that these defacement events may probably come from the same mass defacement incident. To avoid becoming the victims of defacement incident, website owners should choose a secure and reliable web hosting service provider that is equipped with security functionalities and mechanism such as Web Application Firewall (WAF), Disaster Recovery (DR), etc.

Although phishing events fell by 35% to 849, they were still relatively high compared to previous quarters. Same as in 2019 Q2, Apple iCloud, and Amazon.com were the top two targeted brands of these phishing events. Based on HKCERTs analysis, the top 2 IP addresses were 210.56.62.114 and 216.83.55.149, accounting for 83 events (10%) and 61 events (7.2%) respectively, both targeting Apple iCloud. In addition, the Microsoft Forms-based phishing attack<sup>4</sup> was found in these phishing events, where the attacker sent a phishing email to lure the victim to input their credentials into Microsoft Forms and submit to the attacker. So user should be aware of this type of phishing attack and to be alert of the authenticity of any online form asking for sensitive personal info (i.e. HKID number, credit card information, pin number, password and etc.) through online form whenever possible.

Malware hosting events continued to fall, down 65% from 2019 Q2. However, the number of involved malware hosting IP addresses only declined by less than a third, totalling 3,357 (see Figure 9); while the URL/IP ratio of Malware Hosting halved to 5.1 (see Figure 10).

<sup>&</sup>lt;sup>4</sup>Microsoft Adds Automatic Phishing Detection to Microsoft Forms

https://www.bleepingcomputer.com/news/security/microsoft-adds-automatic-phishing-detection-to-microsoft-forms/linear-phishing-detection-to-microsoft-forms

*HKCERT urges system and application administrators to strengthen the protection of servers* 



- patch server up-to-date to avoid the known vulnerabilities being exploited
- update web application and plugins to the latest version
- follow best practice on user account and password management
- implement validation check for user input and system output
- provide strong authentication e.g. two factor authentication, administrative control interface
- acquire information security knowledge to prevent social engineering attack

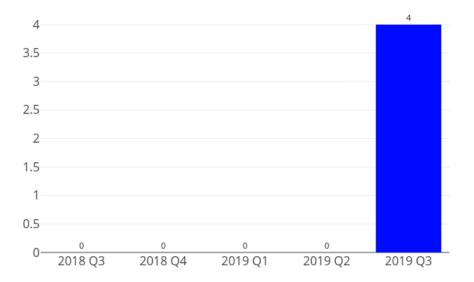
#### Botnet related security events

Botnet related security events can be classified into two categories:

- Botnet Command and Control Centers (C&C) security events involving a small number of powerful computers, mostly servers, which give commands to bots
- Botnet security events involving a large number of computers, mostly personal computers which receive commands from C&Cs.

#### Botnet Command and Control Servers

The trend of botnet C&C security events is summarised as below:



#### Trend of Botnet (C&C) security events

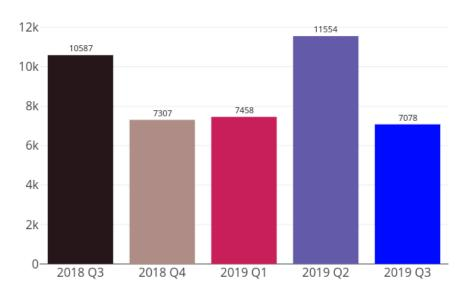
Figure 3: Trend of Botnet (C&Cs) security events

Command and Control Server events have reappeared for the first time since 2018 Q2, with 4 such events reported. All of them were identified as an IRC bot C&C server (see Figure 11).

HKCERT encountered the discontinuation of feeds from two sources - (i)Abuse.ch: Zeus Tracker - C&Cs and (ii)Abuse.ch: Palevo Tracker - C&Cs. They had been removed from our analysis in this quarter.

#### Botnet Bots

The trend of botnet (bots) security events is summarised as below:



Trend of Botnet (Bots) security events

Figure 4: Trend of Botnet (Bots) security events

In 2019 Q3, the number of Botnet (bots) in Hong Kong network has dropped 39%. It was mainly caused by a dramatic plunge in Ramnit bots from 4,522 in 2019 Q2 to 49 in 2019 Q3. Mirai regained the top place of major Botnet families in Hong Kong network. The top 5 ranking of Botnet families was the same as from 2018 Q1 to 2019 Q1 (Mirai, WannaCry, Conficker, Virut, and Avalanche). Besides, HKCERT observed that the number of WannaCry events have gradually fallen to 697 in 2019 Q3, down 42% since 2018 Q4 (see Figure 13).

HKCERT urges users to take action so as not to become part of the botnets



- patch their computers
- install a working copy of the security software and scan for malware on their machines
- set strong passwords to avoid credential based attack
- do not use Windows, media files and software that have no proper licenses
- do not use Windows and software that have no security updates
- do not open files from unreliable sources

HKCERT has been following up the security events received and proactively engaged local ISPs for the botnet cleanup since June 2013. Currently, botnet cleanup operations against major botnet family Avalanche, Pushdo, Citadel, Ramnit, ZeroAccess, GameOver Zeus, VPNFilter and Mirai are still ongoing.

HKCERT urges general users to join the cleanup acts, ensuring their computers are not being infected and controlled by malicious software, and protecting their personal data for a cleaner cyberspace.

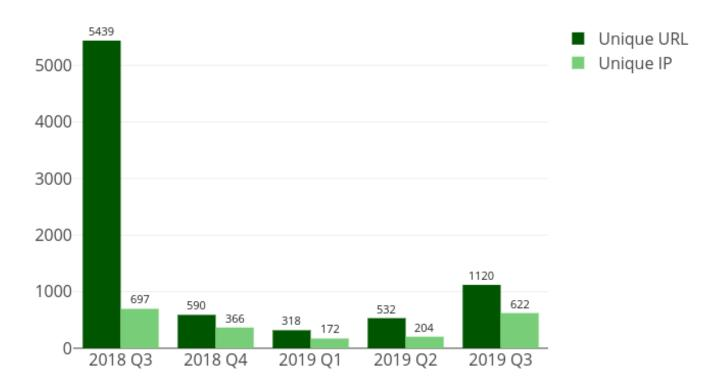
Users can follow the HKCERT guideline to detect and clean up botnets

- Botnet Detection and Cleanup Guideline
- https://www.hkcert.org/botnet

# **Report Details**

### 1 Defacement

### 1.1 Summary



# Trend of Defacement security events

Figure 5: Trend of Defacement security events

What is defacement?

• Defacement is the unauthorised alteration of the content of a legitimate website using any hacking methods.

What are the potential impacts?

- The integrity of the website content is being damaged
- Original content may be inaccessible
- Reputation of the website owner may be damaged
- Other information stored/processed on the server may be further compromised by hackers to perform other attacks

# URL/IP ratio of Defacement security events

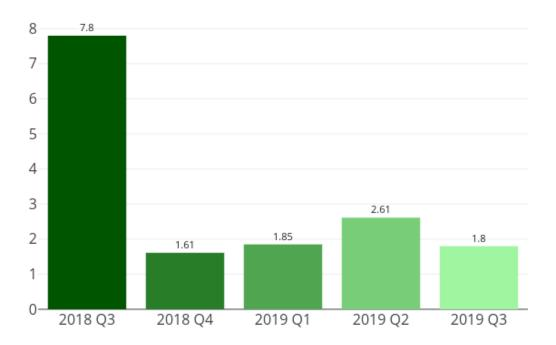


Figure 6: URL/IP ratio of defacement security events

#### What is URL/IP ratio?

• It is the number of security events count in unique URL divided by the number of security events count in unique IP addresses

What can this ratio indicate?

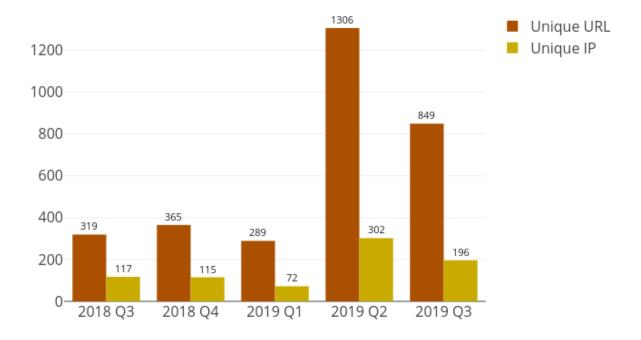
- Number of events counted in unique URL cannot reflect the number of compromised servers, since one server may contain many URL
- Number of events counted in unique IP address can be better related to the number of compromised servers
- The higher the ratio is, the more mass compromise happened

Sources of Information:

• Zone-H

## 2 Phishing

### 2.1 Summary



# Trend of Phishing security events

Figure 7: Trend of Phishing security events

#### What is Phishing?

• Phishing is the spoofing of a legitimate website for fraudulent purposes



What are the potential impacts?

- Personal information or account credentials of visitors may be stolen, potentially leading to financial losses
- Original content may be inaccessible
- Reputation of the website owner may be damaged
- Server may be further compromised to perform other attacks

# URL/IP ratio of Phishing security events

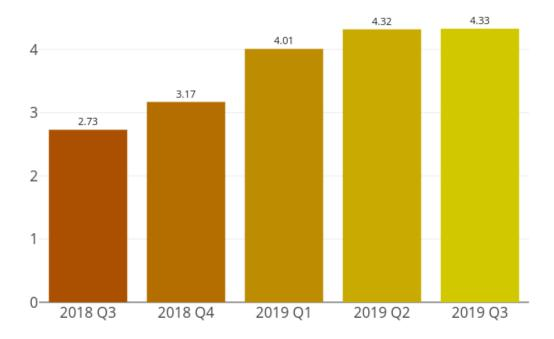


Figure 8: URL/IP ratio of Phishing security events

#### What is URL/IP ratio?

• It is the number of security events count in unique URL divided by the number of security events count in unique IP addresses

What can this ratio indicate?

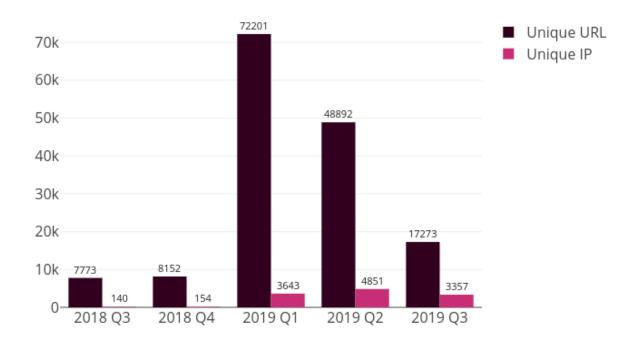
- Number of events counted in unique URL cannot reflect the number of compromised servers, since one server may contain many URL
- Number of events counted in unique IP address can be better related to the number of compromised servers
- The higher the ratio is, the more mass compromise happened

#### Sources of Information:

- $\bullet~$  CleanMX phishing
- Phishtank

### 3 Malware Hosting

### 3.1 Summary



Trend of Malware Hosting security events

Figure 9: Trend of Malware Hosting security events

What is Malware Hosting?

• Malware Hosting is the dispatching of malware on a website

#### What are the potential impacts?

- Visitors may download and install the malware, or execute the malicious script to have their devices hacked
- Original content may be inaccessible
- Reputation of the website owner may be damaged
- Server may be further compromised to perform other hacking or even criminal activities

# URL/IP ratio of Malware Hosting security events

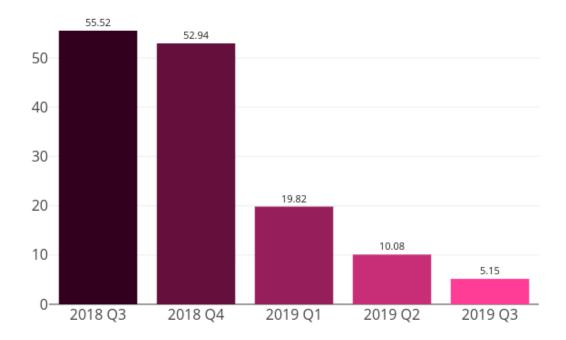


Figure 10: URL/IP ratio of Malware Hosting security events



#### What is URL/IP ratio?

• It is the number of security events count in unique URL divided by the number of security events count in unique IP addresses

What can this ratio indicate?

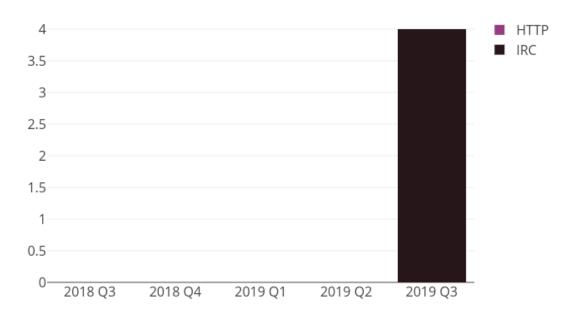
- Number of events counted in unique URL cannot reflect the number of compromised servers, since one server may contain many URL
- Number of events counted in unique IP address can be better related to the number of compromised servers
- The higher the ratio is, the more mass compromise happened

Sources of Information:

- Abuse.ch:Zeus Tracker Binary URL
- CleanMX Malware
- Malc0de
- MalwareDomainList

### 4 Botnet

### 4.1 Botnets - Command & Control Servers



Trend and Distribution of Botnet (C&Cs) security events

Figure 11: Trend and Distribution of Botnet (C&Cs) security events

What is a Botnet Command & Control Center?

• A Botnet Command & Control Center is a server used by cybercriminals to control the bots, which are compromised computers, by sending them commands to perform malicious activities, e.g. stealing personal financial information or launching DDoS attacks

What are the potential impacts?

- A server may be heavily loaded when many bots connect to it
- A server may contain a large amount of personal and financial data stolen by other bots

Sources of Information:

• Shadowserver - C&Cs

#### 4.2 Botnets - Bots

#### 4.2.1 Major Botnet Families<sup>5</sup>

Individual botnets size is calculated from the maximum of the daily counts of unique IP address attempting to connect to the botnet in the reporting period. In other words, the real botnet size should be larger because not all bots are activated on the same day.

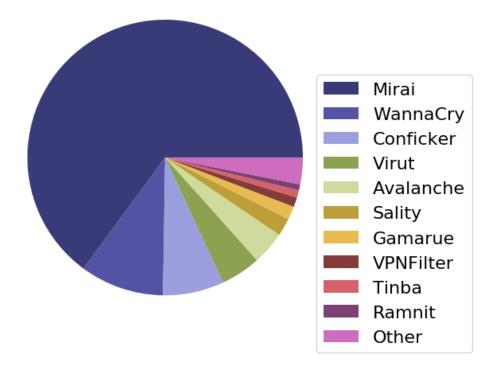
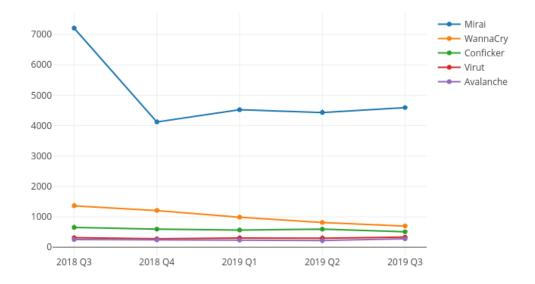


Figure 12: Major Botnet Families in Hong Kong Networks

Rank	≙∜	Concerned Bots	Number of Unique	Changes with
			IP addresses	previous period
1	↑	Mirai	4,594	3.7%
2	↑	WannaCry	697	-14.3%
3	↑	Conficker	508	-14.5%
4	↑	Virut	332	11.0%
5	↑	Avalanche	277	24.8%
6	↑	Sality	148	-2.6%
7	↑	Gamarue	110	6.8%
8	↑	VPNFilter	80	-4.8%
9	↑	Tinba	61	22.0%
10	$\Downarrow$	Ramnit	49	-98.9%

Table 3: Major Botnet Families in Hong Kong Networks

 $<sup>^{5}</sup>$ Major Botnet Families are selected botnet families with a considerable amount of security events reported from the information sources consistently across the reporting period.



Trend of 5 Botnet Families in Hong Kong Network

Figure 13: Trend of Top 5 Botnet Families in Hong Kong Network

Table 4.	fiend of 10	p 5 Dotnet.	rammes m i	Tong Kong I	NEUWOIK
$\mathbf{Name}$	$2018  \mathrm{Q3}$	$2018~\mathrm{Q4}$	$2019 \ Q1$	$2019  \mathrm{Q2}$	$2019  \mathrm{Q3}$
Mirai	7,205	$4,\!120$	$4,\!521$	$4,\!432$	4,594
WannaCry	1,364	1,208	989	813	697
Conficker	651	595	565	594	508
Virut	313	278	305	299	332
Avalanche	254	241	236	222	277

Table 4: Trend of Top 5 Botnet Families in Hong Kong Network

What is a Botnet - Bot?



• A bot is usually a personal computer that is infected by malicious software to become part of a botnet. Once infected, the malicious software usually hides itself, and stealthily connects to the Command & Control Server to get instructions from the hackers.

#### What are the potential impacts?

- Computers may be commanded to perform other hacking or criminal activities
- Computer owners personal and financial data may be stolen which may lead to financial loss
- Commands from hackers may lead to other malicious activities, e.g. spreading malicious software or launching DDoS attacks

Sources of Information:

- ShadowServer botnet\_drone
- ShadowServer sinkhole\_http\_drone
- Shadowserver Microsoft\_sinkhole

# Appendix

### A Sources of information in IFAS

Event Type	Table 5: IFAS Sources of Information           Source	First introduced
Defacement	Zone - H	2013-04
Phishing	CleanMX - Phishing	2013-04
Phishing	Phishtank	2013-04
Malware Hosting	Abuse.ch: Zeus Tracker - Binary URL	2013-04
Malware Hosting	CleanMX - Malware	2013-04
Malware Hosting	Malc0de	2013-04
Malware Hosting	MalwareDomainList	2013-04
Botnet (C&Cs)	Shadowserver - C&Cs	2013-09
Botnet (Bots)	Shadowserver - botnet_drone	2013-08
Botnet (Bots)	Shadowserver - sinkhole_http_drone	2013-08
Botnet (Bots)	Shadowserver - microsoft_sinkhole	2013-08

The following information feeds are information sources of IFAS:

### **B** Geolocation identification methods in IFAS

We use the following methods to identify if a network's geolocation is in Hong Kong:

Table 6: M	Table 6: Methods of Geolocation Identification					
Method	First introduced	Last update				
Maxmind	2013-04	2019-10-2				

# C Major Botnet Families

Major Botnets	Alias	Nature	tnet Families Infection Method	Attacks / Impacts
Avalanche	Nil	Crimeware-as- a-service	• Depends on underlying malwares	<ul> <li>send spams</li> <li>host phishing sites</li> <li>host malware</li> <li>steal sensitive information</li> </ul>
Bamital	Nil	Trojan	<ul> <li>drive-by download via exploit kit</li> <li>via P2P network</li> </ul>	<ul><li>Click fraud</li><li>Search hijacking</li></ul>
BankPatch	<ul><li>MultiBanker</li><li>Patcher</li><li>BankPatcher</li></ul>	Banking Trojan	<ul> <li>via adult web sites</li> <li>corrupt multimedia codecs</li> <li>spam e-mail</li> <li>chat and messaging systems</li> </ul>	• monitor specific banking websites and harvest user's passwords, credit card information and other sensitive financial data
Bedep	Nil	Trojan	<ul><li>via adult web sites</li><li>malvertising</li></ul>	<ul><li>Click fraud</li><li>download other malwares</li></ul>
BlackEnergy	Nil	DDoS Trojan	<ul> <li>rootkit techniques to maintain persistence</li> <li>uses process injection technique</li> <li>strong encryption and modular architecture</li> </ul>	• launch DDoS attacks
Citadel	Nil	Banking Trojan	• avoid and disable security tool detection	<ul> <li>steal banking</li> <li>credentials and</li> <li>sensitive information</li> <li>keystroke logging</li> <li>screenshot capture</li> <li>video capture</li> <li>man-in-the-browser</li> <li>attack</li> <li>ransomware</li> </ul>
Conficker	<ul><li>Downadup</li><li>Kido</li></ul>	Worm	<ul> <li>domain generation algorithm (DGA) capability</li> <li>communicate via P2P network</li> <li>disable security software</li> </ul>	<ul> <li>exploit the Windows Server Service</li> <li>vulnerability (MS08-067)</li> <li>brute force attacks</li> <li>for admin credential to</li> <li>spread across network</li> <li>spread via removable</li> <li>drives using "autorun"</li> <li>feature</li> </ul>

Major Botnets	Alias	Nature	Infection Method	Attacks / Impacts
Corebot	Nil	Banking Trojan	• via droppers	<ul> <li>steal sensitive information</li> <li>install other malware</li> <li>backdoor capabilities that allow unauthorised access</li> </ul>
Dyre	Nil	Banking Trojan	• spam e-mail	<ul> <li>steal banking credential by tricking the victim to call an illegitimate number</li> <li>send spams</li> </ul>
Gamarue	• Andromeda	Downloader/ Worm	<ul> <li>via exploit kit</li> <li>spam e-mail</li> <li>MS Word macro</li> <li>removable-drives</li> </ul>	<ul> <li>steal sensitive information</li> <li>allow unauthorised access</li> <li>install other malware</li> </ul>
Ghost Push	Nil	Mobile malware	• via app installation	<ul><li>gain root access</li><li>download other malware</li></ul>
Glupteba	Nil	Trojan	• drive-by download via Blackhole Exploit Kit	• push contextual advertising and clickjacking to victims
IRC Botnet	Nil	Trojan	• communicate via IRC network	<ul> <li>backdoor capabilities</li> <li>that allow unauthorised</li> <li>access</li> <li>launch DDoS attack</li> <li>send spams</li> </ul>
Mirai	Nil	Worm	• telnet with vendor default credentials	• launch DDoS attacks
Murofet	Nil	Trojan	<ul><li>file infection</li><li>via exploit kits</li></ul>	• download other malware
Nivdort	Nil	Trojan	• spam e-mail	• steal login credentials and sensitive information
Nymaim	Nil	Trojan	<ul><li>spam e-mail</li><li>malicious link</li></ul>	<ul> <li>lock infected systems</li> <li>stop victims from accessing files</li> <li>ask for ransom</li> </ul>
Palevo	<ul> <li>Rimecud</li> <li>Butterfly</li> <li>bot</li> <li>Pilleuz</li> <li>Mariposa</li> <li>Vaklik</li> </ul>	Worm	• spread via instant messaging, P2P network and removable drives	<ul> <li>backdoor capabilities that allow unauthorised access</li> <li>steal login credentials and sensitive information</li> <li>steal money directly from banks using money mules</li> </ul>

Table 9: Botnet Families (cont.)					
Major Botnets	Alias	Nature	Infection Method	Attacks / Impacts	
Pushdo	<ul><li>Cutwail</li><li>Pandex</li></ul>	Downloader	<ul> <li>hiding its malicious network traffic</li> <li>domain generation algorithm (DGA) capability</li> <li>distribute via drive by download</li> <li>exploit browser and plugins' vulnerabilities</li> </ul>	<ul> <li>download other banking malware (e.g. Zeus and Spyeye)</li> <li>launch DDoS attacks</li> <li>send spams</li> </ul>	
Ramnit	Nil	Worm	<ul> <li>file infection</li> <li>via exploit kits</li> <li>public FTP servers</li> </ul>	<ul> <li>backdoor capabilities that allow unauthorised access</li> <li>steal login credentials and sensitive information</li> </ul>	
Sality	Nil	Trojan	<ul> <li>rootkit techniques to maintain persistence</li> <li>communicate via P2P network</li> <li>spread via removable drives and shares</li> <li>disable security software</li> <li>use polymorphic and entry point obscuring (EPO) techniques to infect files</li> </ul>	<ul> <li>send spams</li> <li>proxying of communications</li> <li>steal sensitive information</li> <li>compromise web servers and/or coordinating distributed computing tasks for the purpose of processing intensive tasks (e.g. password cracking)</li> <li>install other malware</li> </ul>	
Slenfbot	Nil	Worm	• spread via removable drives and shares	<ul> <li>backdoor capabilities that allow unauthorised access</li> <li>download financial malware</li> <li>sending spam</li> <li>launch DDoS attacks</li> </ul>	
Tinba	<ul><li>TinyBanker</li><li>Zusy</li></ul>	Banking Trojan	<ul><li>via exploit kit</li><li>Spam e-mail</li></ul>	• steal banking credential and sensitive information	
Torpig	<ul><li>Sinowal</li><li>Anserin</li></ul>	Trojan	<ul> <li>rootkit techniques to maintain persistence (Mebroot rootkit)</li> <li>domain generation algorithm (DGA) capability</li> <li>distribute via drive by download</li> </ul>	<ul> <li>steal sensitive information</li> <li>man in the browser attack</li> </ul>	

Major Botnets	Alias	Nature	Infection Method	Attacks / Impacts
Virut	Nil	Trojan	• spread via removable drives and shares	<ul> <li>send spams</li> <li>launch DDoS attacks</li> <li>fraud</li> <li>data theft</li> </ul>
VPNFilter	Nil	Worm	• possibly exploit device vulnerabilities	<ul> <li>launch network attacks</li> <li>leak network traffic flowing through the infected devices</li> <li>disrupt Internet connection</li> </ul>
WannaCry	• WannaCrypt	Ransomware	<ul> <li>spread across network</li> <li>exploit Windows SMB vulnerabilities</li> </ul>	<ul><li>encrypt user data</li><li>demand ransom</li><li>data unrecoverable</li></ul>
Wapomi	Nil	Worm	<ul> <li>spread via removable drives and shares</li> <li>infects executable files</li> </ul>	<ul> <li>backdoor capabilities</li> <li>download and drop additional destructive payloads</li> <li>alter important files causing unreliable system performance</li> <li>gather computer activity, transmit private data and cause sluggish computer</li> </ul>
ZeroAccess	<ul><li>max++</li><li>Sirefef</li></ul>	Trojan	<ul> <li>rootkit techniques to maintain persistence</li> <li>communicate via P2P network</li> <li>distribute via drive by download</li> <li>distribute via disguise as legitimate file (eg. media files, keygen)</li> </ul>	<ul> <li>download other malware</li> <li>bitcoin mining and click fraud</li> </ul>
Zeus	• Gameover	Banking Trojan	<ul> <li>stealthy techniques to maintain persistence</li> <li>distribute via drive by download</li> <li>communicate via P2P network</li> </ul>	<ul> <li>steal banking</li> <li>credential and sensitive</li> <li>information</li> <li>man in the browser</li> <li>attack</li> <li>keystroke logging</li> <li>download other malware</li> <li>(eg. Cryptolocker)</li> <li>launch DDoS attacks</li> </ul>